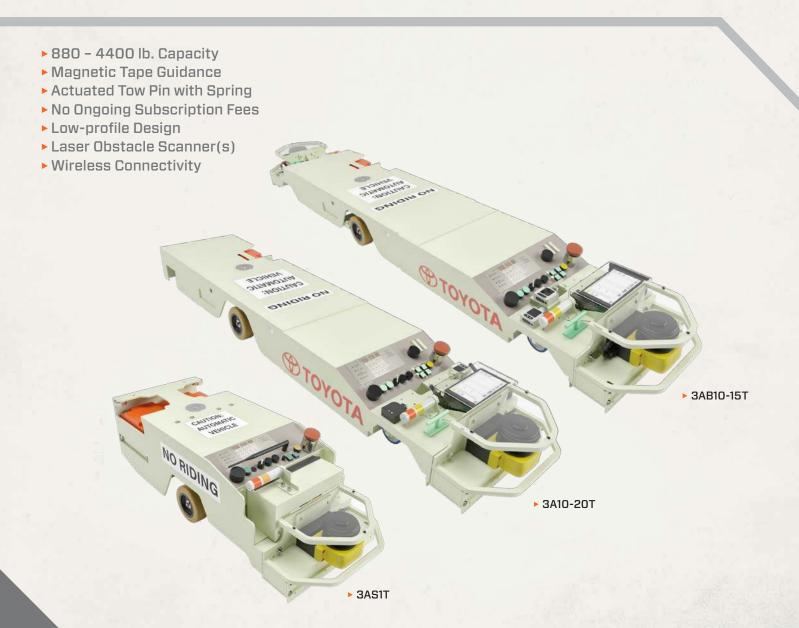
#### **MOUSE AND MOLE**



# SIMPLE & RELIABLE AUTOMATION



# TRUSTED AUTOMATION THAT DELIVERS

Whether you're running an assembly line or a fulfillment center, your success relies on predictable, on-time delivery of materials. When you consistently deliver the right product, in the right quantity, to the right location, you create a process that allows you to generate repeatable and dependable results with minimal disruption and downtime.

**TOYOTA'S MOUSE AND MOLE AUTOMATED GUIDED CARTS (AGC)** offer simple and effective automation that handles repeatable tasks with modern innovation to maximize your productivity. The Mouse and Mole AGCs come in six available models with capacities up to 4,400 lbs., and can be custom-designed to fit your needs. Our intelligent line of automated guided carts delivers customized, heavy-towing capabilities that transport everything from raw materials to full assemblies, when and where you need them delivered – on time, every time.

UP TO 4400 LB.

**CAPACITY** 







### AUTOMATION MADE EASY

**TOYOTA AUTOMATED GUIDED CARTS** offer quick and easy setup that limits interruption to your business while providing excellent return on investment. Trained experts work with your operations personnel to map out paths, material flow, and load/unload stations tailored to your exact application. High-strength magnetic tape and unique RFID markers are installed on the ground, providing excellent localization and reliable performance.

**LIAISON FLEET MANAGEMENT SOFTWARE** integrates with your existing WMS. You'll also be empowered with comprehensive training for the programming software, putting you in control of modifying routes, adding units, and reprogramming - effectively minimizing your downtime with no service or licensing fees required.





## AUTOMATED GUIDED CART ADVANTAGES

- ► ACTUATED TOW PIN WITH SPRING reduces the likelihood of a fault even when there are minor misalianments.
- ► ON-BOARD TOUCHSCREEN DISPLAY<sup>1</sup> allows routes, speeds, and markers to be programmed directly on the AGC no laptop required.

- ► 24/7/365 TECHNICAL SUPPORT available to help diagnose and pinpoint issues remotely.
- ► RFID SCANNER¹ recognizes markers with unique identifiers for superior localization to keep units on task.

- ► LASER OBSTACLE SCANNERS can be programmed to different zones and allow intuitive operation near pedestrians and within confined spaces.
- ► LOW-PROFILE DESIGN delivers the lowest overall height in the industry for optimal space utilization and versatility.
- ► AUTOMATIC BATTERY CHARGING OPTION further reduces labor costs by allowing the AGC to dock and charge automatically.
- ► LICENSE-FREE PROGRAMMING SOFTWARE allows your support teams to install on unlimited computers to keep your fleet optimized for productivity.




1 Applicable on 3A10T, 3A15T, 3A20T, 3AB10T, 3AB20T models only

## UP TO 9999

UNIQUE MARKER ADDRESSES

## 15

PROGRAMMABLE SPEED SETTINGS



## PRODUCTIVITY MEETS PEACE OF MIND

#### TOYOTA'S MOUSE AND MOLE AUTOMATED GUIDED CARTS

incorporate intelligent design and trusted technology to maximize productivity and give you peace of mind. The actuated tow pin with spring allows manual lowering of the pin in the event of a fault to keep you on the go.

High-strength magnetic tape keeps AGCs on task and reduces the possibility of outside magnetic interference. And since the name of the game is regular and reliable delivery, laser obstacle scanners with 15 programmable views provide predictable operation that lowers operating costs.



Tow Pin Extended





High-Strength Magnetic Tape



Laser Obstacle Scanner





**OVERALL HEIGHT** CAPACITY 880 - 4400 LBS. 7-11.8 in.

**INDUSTRIES** 



General Manufacturing



General Warehousing



Factory



Distribution



Beverage



**VOLTAGE** 

**24V** 

Food Processing

#### STANDARD FEATURES

#### AUTOMATION

- 900Mhz wireless communication
- · License free programming software
- Up to 999 program banks 1
- IR optical receiver to lower pin <sup>2</sup>
- IR 8-bit sensors wireless communication (vertical & horizontal)
- Control panel display with programming interface with error codes
- · Automatic addresses from reading RFID tag data (up to 9999 unique addresses) 2
- Scanner fault auto recovery 2
- · User definable addresses for each marker tag location (up to 999 unique addresses) 3
- · Relative address travel instruction method with multiple routes on demand

#### PERFORMANCE

- Slide out battery tray
- 15 programmable speed settings
- DC brushless motors with direct drive gearbox
- Differential steering method with 2 driving wheels
- · Electromagnetic braking
- 1.18in. (30) diameter retractable pin
- Actuated tow pin with spring
- · Electric lift drive unit method (push button)

• (2) 28AH AGM batteries

- **SUPPORT**
- Category 3 rated laser scanner with 15 programmable views 3
- 2 color stack light: running & warning
- Multi-tune music box; running & fault chime
- Backlit button on e-stop & limit switch for external use
- Automatic laser scanner e-stop recovery once the obstacle is clear 2
- · Circuit protection with breakers
  - Main control
  - Drive motors
  - Pin & lift drive
- 7" touchscreen industrial PC<sup>2</sup>
- External start, stop, urgent stop, & bumper limit switches
- RFID antenna to read tags along the route for absolute localization <sup>2</sup>
- · Read & write RFID tags manually right from the touchscreen IPC (no handheld device needed) 2

#### **OPTIONAL FEATURES**

#### **SUPPORT**

- · Auto power off
- Breakaway pigtail connection
- Additional battery tray

- · RF comm module base radio
- RFID tag 22mm x 3mm
- RFID tag "credit card" type
- · Automatic charging system (ground side)

#### **ACCESSORIES (AVAILABLE THROUGH PARTS)**

- Battery wire harness w/SB50 connector (as spare)
- AGM battery 12V/28amp/hr (thin plate virgin lead)
- AGM battery set (two batteries wired) w/SB50 connector & battery tray) 12V/28amp/hr (thin plate virgin lead)
- NOCO<sup>™</sup> battery charger GX2440
- Magnetic guide tape 2" wide x 100ft. roll (north pole up)
- Magnetic guide bar 1/4" wide x 3/8" tall 20ft roll (north pole up)
- Magnetic marker 2" wide x 4"" long (south pole up)
- Magnetic marker 4" wide x 4" long (south pole up)
- Safety laser scanner programming cable
- Cable 6' DB9 male/female
- Cable 3' USB to DB9

<sup>3</sup>AS1T model can have up to 200 simultaneous programs Applicable on 3A10T, 3A15T, 3A20T, 3AB10T, 3AB20T models only

<sup>3</sup> Applicable on 3AS1T model only

#### TRUCK SPECIFICATIONS

#### MODEL NUMBERS

			MODEL NOMBERS			
GENERAL			3AS1T	3A10T	3A15T	
Battery		АН	28	28	28	
		V	24	24	24	
Guidance Method			Magnetic Induction	Magnetic Induction	Magnetic Induction	
Travel Direction			Forward Only	Forward Only	Forward Only	
Maximum Travel Speed		m / min.	45	45	33	
Maximum Weight Capacity		lb (kg)	881 (400)	2204 (1000)	3306 (1500)	
Maximum Drawbar		lb (kg)	42 (19)	116 (53)	152 (69)	
inimum Turning Radius		in (mm)	24 (600)	24 (600)	24 (600)	
XTERIOR DIMENSIONS	5		3AS1T	3A10T	3A15T	
• Overall Height		in (mm)	11.8 (300.72)	7 (177.26)	7 (177.26)	
B Lidar Plane		in (mm)	6.1 (154.76)	5.3 (134.13)	5.3 (134.13)	
C Overall Length		in (mm)	40.2 (1022.1)	71.7 (1820.35)	71.7 (1820.35)	
Swivel to Drive		in (mm)	8.7 (220)	30 (759.45)	30 (759.45)	
E Charge Contacts to Drive		in (mm)	20.6 (522.83)	10.4 (263.59)	10.4 (263.59)	
F Drive to RFID Reader 1		in (mm)	N/A	11 (278.75)	11 (278.75)	
G Drive to Pivot Point		in (mm)	16.3 (415)	24 (610)	24 (610)	
H Pivot Point to End 1		in (mm)	N/A	3.7 (93.55)	3.7 (93.55)	
I Main Frame Height		in (mm)	11.2 (285.02)	6.7 (169.5)	6.7 (169.5)	
J Tow Pin Height		in (mm)	13.6 (345.02)	9 (229.5)	9 (229.5)	
K CAM Follower Width		in (mm)	15 (382)	14.6 (370)	14.6 (370)	
L Main Frame Width		in (mm)	14.2 (360)	14.2 (360)	14.2 (360)	
M Nose to Tow Pin		in (mm)	29 (737.1)	54 (1369.85)	54 (1369.85)	
N RFID Reader Centerline 1		in (mm)	N/A	4.9 (123.9)	4.9 (123.9)	
O Overall Length with Option 2,3		in (mm)	44 (1116.92)	N/A	N/A	
Rear Caster/Pivot F Charging Option 1,2,3	Point with Automatic	in (mm)	6.3 (159.82)	N/A	N/A	
PERFORMANCE DATA		3AS1T	3A10T	3A15T		
Floor Conditions	Slope	%	1 or Less	1 or Less	1 or Less	
	Step (ridge)	mm	5 or Less	5 or Less	5 or Less	
	Gap (crack)	mm	20 or Less	20 or Less	20 or Less	
	Waviness	mm	10 or Less Over the Length of AGV	10 or Less Over the Length of AGV	10 or Less Over the Length of AG\	
	Temperature	F° (C°)	32 - 104 (0 - 40)	32 - 104 (0 - 40)	32 - 104 (0 - 40)	
orking Environments	Humidity	%	35 - 85 RH (No Condensation)	35 - 85 RH (No Condensation)	35 - 85 RH (No Condensation)	
	-					

<sup>1</sup> Not applicable for 3AS1T 2 Not applicable for 3A10T 2 Not applicable for 3A15T

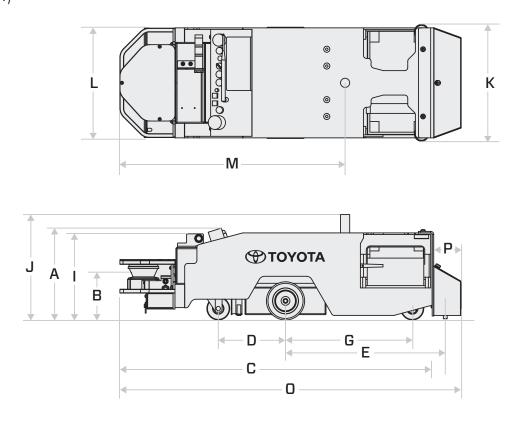
#### MODEL NUMBERS

			MODEL NOMBERS			
GENERAL			3A20T	3AB1OT	3AB15T	
Battery		АН	28	28	28	
		V	24	24	24	
Guidance Method			Magnetic Induction	Magnetic Induction	Magnetic Induction	
ravel Direction			Forward Only	Forward / Reverse	Forward / Reverse	
Maximum Travel Speed		m / min.	20	45	33	
Maximum Weight Capacity		lb (kg)	4409 (2000)	2204 (1000)	3306 (1500)	
Maximum Drawbar		lb (kg)	185 (84)	112 (51)	152 (69)	
Minimum Turning Radius		in (mm)	24 (600)	24 (600)	24 (600)	
CTERIOR DIMENSIONS			3A2OT	3AB10T	3AB15T	
A Overall Height		in (mm)	7 (177.26)	7 (177.26)	7 (177.26)	
B Lidar Plane	Lidar Plane		5.3 (134.13)	5.3 (134.13)	5.3 (134.13)	
Overall Length		in (mm)	71.7 (1820.35)	91.3 (2319.7)	91.3 (2319.7)	
Swivel to Drive		in (mm)	30 (759.45)	34.8 (884.95)	34.8 (884.95)	
E Charge Contacts to D	Orive	in (mm)	10.4 (263.59)	10.4 (265.1)	10.4 (265.1)	
F Drive to RFID Reader <sup>1</sup>		in (mm)	11 (278.75)	11 (278.6)	11 (278.6)	
Drive to Pivot Point		in (mm)	24 (610)	27.8 (705.05)	27.8 (705.05)	
Pivot Point to End <sup>1</sup>		in (mm)	3.7 (93.55)	N/A	N/A	
l Main Frame Height		in (mm)	6.7 (169.5)	6.7 (169.5)	6.7 (169.5)	
J Tow Pin Height		in (mm)	9 (229.5)	9 (229.5)	9 (229.5)	
CAM Follower Width		in (mm)	14.6 (370)	14.6 (370)	14.6 (370)	
Main Frame Width		in (mm)	14.2 (360)	14.2 (360)	14.2 (360)	
M Nose to Tow Pin		in (mm)	54 (1369.85)	58.9 (1495.35)	58.9 (1495.35)	
RFID Reader Centerli	ne	in (mm)	4.9 (123.9)	4.9 (123.9)	4.9 (123.9)	
Overall Length with O	ption <sup>2,3</sup>	in (mm)	N/A	N/A	N/A	
Rear Caster/Pivot Poi Charging Option 1,2,3	int with Automatic	in (mm)	N/A	N/A	N/A	
ERFORMANCE DATA		3A2OT	3AB10T	3AB15T		
	Slope	%	1 or Less	1 or Less	1 or Less	
oor Conditions	Step (ridge)	mm	5 or Less	5 or Less	5 or Less	
JOI GOITUILIONS	Gap (crack)	mm	20 or Less	20 or Less	20 or Less	
	Waviness	mm	10 or Less Over the Length of AGV	10 or Less Over the Length of AGV	10 or Less Over the Length of AG	
	Temperature	F° (C°)	32 - 104 (0 - 40)	32 - 104 (0 - 40)	32 - 104 (0 - 40)	
orking Environments	Humidity	%	35 - 85 RH (No Condensation)	35 - 85 RH (No Condensation)	35 - 85 RH (No Condensation)	
	Outdoor Use		Prohibited	Prohibited	Prohibited	

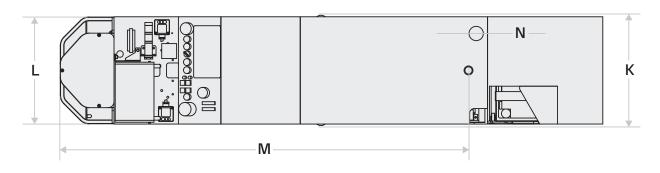
Not applicable for 3A2OT
 Not applicable for 3AB1OT
 Not applicable for 3AB15T

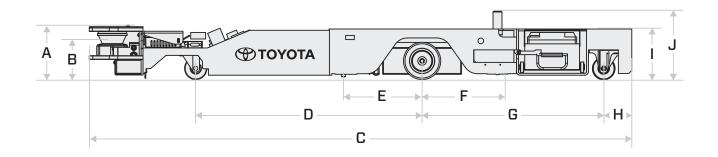
#### **EXTERIOR DIMENSIONS**

#### MOLE (3AS1T)

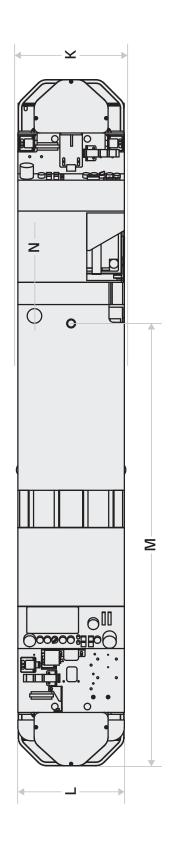


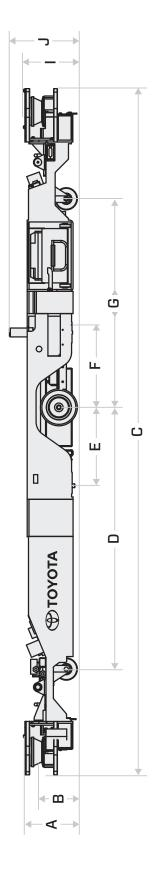
#### MOUSE (3A10-20T)





#### MOUSE (3AB10-15T)







## YOUR TRUSTED AUTOMATION PARTNER

3,502

Toyota Certified Technicians

**3,371** Service Vans

64+

Toyota Forklift Dealers Across North America

225<sup>+</sup>
Locations

From optimizing processes to implementing fully automated systems, Toyota dealers leverage the industry's largest full-line solutions offering to provide you with a uniquely designed solution for your operation. Our partnership with Bastian Solutions, a Toyota Advanced Logistics company, allows us to provide expert knowledge and to deliver the service and support you need for sustained success.

Toyota Lean Management principles allow Toyota authorized dealers to pinpoint and eliminate inefficiencies in processes prior to automating them for maximum return on investment. Each AGC is also backed by Toyota 360 Support coverage, providing 4-hour emergency response times and an industry-leading 2-year parts warranty – all delivered by material handling experts at more than 225 dealer locations in North America.

